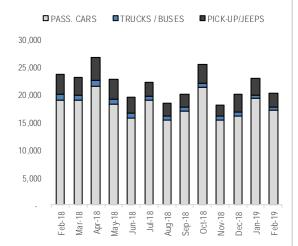
## **Day Break**

Tuesday, 12 March 2019



## **Sector Update**

#### Exhibit: Industry Car sales volume





#### **Automobile Assemblers**

# Feb-19: Industry volumes down by 8%YoY to 162k units; recent policy amendment to drive recovery

- The latest sales data released by Pakistan Automotive Manufacturers Association (PAMA), shows industry sales volume declined by 8%YoY to 162k units as all segments reported decline in their sales. On cumulative basis, for 8MFY19 sales have weakened by 7%YoY to 1,374k units, marred by high interest rates, increase in car prices and impact of non-tax filer in our view.
- With respect to company wise, HCAR witnessed a major decline of 41%MoM/27%YoY to 3.3k units. This was followed by PSMC also reporting a drop of 8%MoM/17%YoY to 10.9k units. However, INDU remained relatively in a better position reporting an increase of +8%YoY to 5.5k units while witnessing a decline of 12% on sequential basis.
- We have a "BUY" call on INDU, based on our revised Dec-19 target price of PKR 1,662/share, offering +21% upside from its last closing. The company is currently trading at FY19E P/E of 7.34x and offers a dividend yield of 9.4%.

#### Industry sales recorded at 162k units as all segments reported drop in their volumes

The latest sales data released by Pakistan Automotive Manufacturers Association (PAMA), shows industry sales volume declined by 8%YoY to 162k units as all segments witnessed drop in their sales. On a cumulative basis, for 8MFY19 sales have weakened by 7%YoY to 1,374k units, marred by high interest rates, increase in car prices and impact of non-tax filer in our view.

On a sequential basis, industry volumes have decreased by 7%MoM as major segments reported decline in their volumes. However, sales of tractor witnessed a rebound of +16%MoM to 4.0k units. In 3/W and 2/W segments volumes slumped by 6%/25%MoM to 133k/5.4k units. Likewise, passenger car segment reported a decline of 12%MoM to 17.1k units as sales of cars exceeding engine capacity of 1000cc drained by 17%MoM to 12.5k units.

#### Major OEM's displayed negative growth in sales

With respect to company wise, HCAR witnessed a major decline of 41%MoM/27%YoY to 3.3k units. This was followed by PSMC also reporting a drop of 8%MoM/17%YoY to 10.9k units. However, INDU remained relatively in a better position reporting an increase of +8%YoY to 5.5k units while witnessing a decline of 12% on sequential basis.

Monthly DAMA Salos

	Feb-19	Jan-19	MoM	Feb-18	YoY	8MFY19	8MFY18
=>1300	8,239	9,750	-15%	8,413	-2%	70,232	64,145
800 <x<1000< td=""><td>4,570</td><td>4,318</td><td>6%</td><td>6,372</td><td>-28%</td><td>33,845</td><td>45,607</td></x<1000<>	4,570	4,318	6%	6,372	-28%	33,845	45,607
1000 <x<1300< td=""><td>4,262</td><td>5,285</td><td>-19%</td><td>4,242</td><td>0%</td><td>36,385</td><td>32,633</td></x<1300<>	4,262	5,285	-19%	4,242	0%	36,385	32,633
PASS. CARS	17,071	19,353	-12%	19,027	-10%	140,462	142,385
TRUCKS / BUSES	563	602	-6%	779	-28%	4,936	6,279
PICK-UP/JEEPS	2,590	3,160	-18%	3,627	-29%	21,778	27,970
TRACTOR	4,044	3,486	16%	6,454	-37%	32,013	44,606
2/W	133,137	141,607	-6%	140,110	-5%	1,134,486	1,201,996
3/W	5,418	7,213	-25%	6,200	-13%	40,973	52,993
TOTAL	162,823	175,421	-7%	176,197	-8%	1,374,648	1,476,229

Source: PAMA, IGI Research



Research Analyst <u>suleman.ashraf@igi.com.pk</u> Tel: (+92-21) 111-234-234 Ext.: 957

Part of IGI Financial Services



#### HCAR: BR-V stands laggard; total volumes for 11MM19 flat at 44.6k units

For the month of Feb-19, sales of Civic/City decreased by 27%MoM to 2.95k units with BR-V also showcasing a negative growth of 33% to 331 units. As a result, total company's sales volume are down by 27%MoM to 3.3k units. On a cumulative basis for the 11-month period total volumes are relatively flat at 44.6k units led by +9%YoY growth in Civic/City sales (39.5k units), absorbing the substantial decline of 34%YoY in BR-V sales (5.1k units).

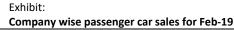
#### INDU: Corolla driving company's sales in the mix

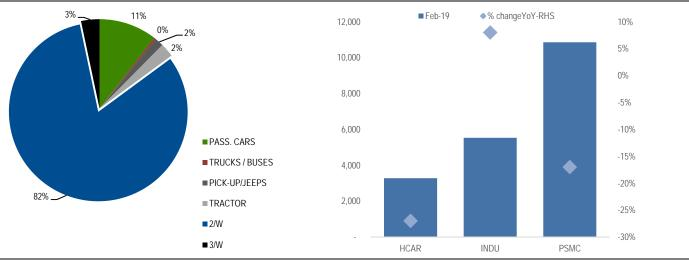
The company registered a volumetric decline of 12%MoM to 5.5k units for the month of Feb-19. On an individual basis, sales of Corolla and Hilux, witnessed drop of 8%/61%MoM to 4.9k/0.2k units while Fortuner picked up pace at a growth of +29%MoM to 332 units. For the 8MFY19, total sales volume for the company increased by +9%YoY to 44.4k units backed by positive sales growth of +14%YoY in Corolla (38.2k units) with Hilux and Fortuner trailing behind with a drop of 9%/19% YoY to 4.3k/1.8k units.

#### PSMC: Cumulative sales for 2MCY19 recorded at 26.k units, down by 8%YoY

PSMC sales weakened by 6%MoM to 12.8k units wherein Wagon R /Cultus sales declined by 22%/16%MoM to 2.4k/1.8k units. In LCV segment, sales inched down by 2%YoY to 3.3k units. However, Mehran sales increased by +8%MoM to 2.9k units led by its limited edition offering in the market. On a cumulative basis, for 2MCY19 total sales have collapsed by 12%YoY to 26.4k units owing to substantial decline (20%/27%)YoY in Mehran /Bolan sales while Wagon R/ Cultus managed to attain growth of +1%/14%YoY to 5.5k/4.0k units.

Exhibit: Automobile sales composition-Feb-19





Source: PBS, SBP, IGI Research

#### Outlook:

The recent policy amendment allowing non-filers to purchase local assembled cars irrespective of engine capacity is positive for local OEMs. We view the impact of this measure to be visible in the next quarter with companies witnessing rebound in their volumes. On an individual basis, we may see substantial recovery in PSMC and HCAR volumes which have decreased by -5%/11%YoY since the imposition of ban from Jul-

#### Recommendation

We have a "BUY" call on INDU, based on our revised Dec-19 target price of PKR 1,662/share, offering +21% upside from its last closing. The company is currently trading at FY19E P/E of 7.34x and offers a dividend yield of 9.5%.



## **Important Disclaimer and Disclosures**

Research Analyst(s) Certification: The Research Analyst(s) hereby certify that the views about the company/companies and the security/securities discussed in this report accurately reflect his or her or their personal views and that he/she has not received and will not receive direct or indirect compensation in exchange for expressing specific recommendations or views in this report. The analyst(s) is principally responsible for the preparation of this research report and that he/she or his/her close family/relative does not own 1% or more of a class of common equity securities of the following company/companies covered in this report.

**Disclaimer:** The information and opinions contained herein are prepared by IGI Finex Securities Limited and is for information purposes only. Whilst every effort has been made to ensure that all the information (including any recommendations or opinions expressed) contained in this document (the information) is not misleading or unreliable, IGI Finex Securities Limited makes no representation as to the accuracy or completeness of the information. Neither, IGI Finex Securities Limited nor any director, officer or employee of IGI Finex Securities Limited shall in any manner be liable or responsible for any loss that may be occasioned as consequence of a party relying on the information. This document takes no account of the investment objectives, financial situation and particular needs of investors, who shall seek further professional advice before making any investment decision. This document and the information may not be reproduced, distributed or published by any recipient for any purpose. This report is not directed or intended for distribution to, or use by any person or entity not a client of IGI Finex Securities Limited, else directed for distribution.

Rating system: IGI Finex Securities employs three tier ratings system, depending upon expected total return (return is defined as capital gain exclusive of tax) of the security in stated time period, as follows:

Recommendation	Rating System
Buy	If target price on aforementioned security(ies) is more than 10%, from its last closing price(s)
Hold	If target price on aforementioned security(ies) is in between -10% and 10%, from its last closing price(s)
Sell	If target price on aforementioned security(ies) is less than -10%, from its last closing price(s)

Time Horizon: Dec - 2019

Valuation Methodology: The analyst(s) has used following valuation methodology to arrive at the target price of the said security (ies):

(Discounted Cash Flow)

**Risk:** Investment in securities are subject to economic risk, market risk, interest rate risks, currency risks, and credit risks, political and geopolitical risks. The performance of company (ies) covered herein might unfavorably be affected by multiple factors including, business, economic, and political conditions. Hence, there is no assurance or guarantee that estimates, recommendation, opinion, etc. given about the security (ies)/company (ies) in the report will be achieved.

Basic Definitions and Terminologies used: Target Price: A price target is the projected price level of a financial security stated by an investment analyst or advisor. It represents a security's price that, if achieved, results in a trader recognizing the best possible outcome for his investment, Last Closing: Latest closing price, Market Cap.: Market capitalization is calculated by multiplying a company's shares outstanding by current trading price. EPS: Earnings per Share. DPS: Dividend per Share. ROE: Return on equity is the amount of net income returned as a percentage of shareholders' equity. P/E: Price to Earnings ratio of a company's share price to its per-share earnings. P/B: Price to Book ratio used to compare a stock's market value to its book value. DY: The dividend yield is dividend per share, divided by the price per share. CY/FY: Calendar/Fiscal/Financial Year. YoY/ QoQ/ MoM: Year-on-Year, Quarter-on-Quarter, Month-on-Month. Th /Mn /Bn /Tn: Thousands/Million/Trillion.

IGI Finex Securities Limited

Research Analyst(s)

Research Identity Number: BRP009 © Copyright 2018 IGI Finex Securities Limited







### **Contact Details**

#### Research Team

Saad Khan Head of Research Tel: (+92-21) 111-234-234 Ext: 810 saad.khan@igi.com.pk Abdullah Farhan Senior Analyst Tel: (+92-21) 111-234-234 Ext: 912 abdullah.farhan@igi.com.pk Suleman Ashraf Research Analyst Tel: (+92-21) 111-234-234 Ext: 957 suleman.ashraf@igi.com.pk Muhammad Saad Research Analyst muhammad.saad@igi.com.pk Tel: (+92-21) 111-234-234 Ext: 816 Umesh Solanki Database Manager umesh.solanki@igi.com.pk Tel: (+92-21) 111-234-234 Ext: 974

#### **Equity Sales**

Faisal Jawed Khan Head of Equities Tel: (+92-21) 35301779 faisal.jawed@igi.com.pk Zaeem Haider Khan Regional Head (North) Tel: (+92-42) 38303559-68 zaeem.haider@igi.com.pk Muhammad Naveed Regional Manager (Islamabad & Upper North) muhammad.naveed@igi.com.pk Tel: (+92-51) 2604861-62 Irfan Ali Regional Manager (Faisalabad) Tel: (+92-41) 2540843-45 irfan.ali@igi.com.pk Asif Saleem Branch Manager (RY Khan) Tel: (+92-68) 5871652-56 asif.saleem@igi.com.pk Mehtab Ali Branch Manager (Multan) Tel: (+92-61) 4512003 mahtab.ali@igi.com.pk Zeeshan Kayani Branch Manager (Abbottabad) Tel: (+92-992) 408243-44 zeeshan.kayani@igi.com.pk Ihsan Mohammad Branch Manager (Peshawar) ihsan.mohammad@igi.com.pk Tel: (92-91) 5253035

#### **IGI Finex Securities Limited**

Trading Rights Entitlement Certificate (TREC) Holder of Pakistan Stock Exchange Limited | Corporate member of Pakistan Mercantile Exchange Limited

#### **Head Office**

Suite No 701-713, 7th Floor, The Forum, G-20, Khayaban-e-Jami Block-09, Clifton, Karachi-75600 UAN: (+92-21) 111-444-001 | (+92-21) 111-234-234

Fax: (+92-21) 35309169, 35301780 Website: www.igisecurities.com.pk

#### **Stock Exchange Office**

Room # 134, 3rd Floor, Stock Exchange Building, Stock Exchange Road, Karachi.

Tel: (+92-21) 32429613-4, 32462651-2

Fax: (+92-21) 32429607

#### Lahore Office

Shop # G-009, Ground Floor, Packages Mall Tel: (+92-42) 38303560-69 Fax: (+92-42) 38303559

#### **Faisalabad Office**

Room #: 515-516, 5th Floor, State Life Building, 2- Liaqat Road Tel: (+92-41) 2540843-45 Fax: (+92-41) 2540815

#### **Multan Office**

Mezzanine Floor, Abdali Tower, Abdali Road Tel: (92-61) 4512003, 4571183

#### Peshawar Office

2nd Floor, The Mall Tower, 35 The Mall Saddar Cantt. Tel: (92-91) 5273035, 5223882

#### Islamabad Office

Mezzanine Floor, Office 5, 6 & 7, Kashmir Plaza, Block- B, Jinnah Avenue, Blue Area Tel: (+92-51) 2604861-2, 2604864, 2273439 Fax: (+92-51) 2273861

#### Rahim Yar Khan Office

Plot # 12, Basement of Khalid Market, Model Town, Town Hall Road Tel: (+92-68) 5871652-3 Fax: (+92-68) 5871651

#### **Abbottabad Office**

Ground Floor, Al Fatah Shopping Center,
Opp. Radio Station, Mansehra Road
Tel: (+92-99) 2408243 - 44

#### Sialkot Office

Suite No. 10 & 11, 1st Floor, Soni Square, Mubarik Pura Tel: (+92-52) 3258028

IGI Finex Securities Limited

#### Research Analyst(s)

Research Identity Number: BRP009 © Copyright 2018 IGI Finex Securities Limited



