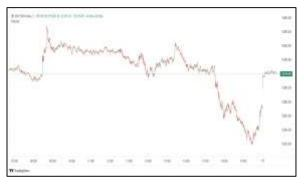
Commodities and Indices Market View

Tuesday, July 29, 2025



Technicals



S&P	RSI (20:80)	Sto Fast
500	76.30%	92.99% 93.55%



Dow	RSI (20:80)	Sto Fast
Jones	62.04%	83.90% 83.61%

US Stock Market

DJIA	S&P 500	NASDAQ
44,837.56	6,389.77	21,178.58
-0.14%	+0.02%	+0.33%

The S&P 500 edged higher to eke out a record high close for a sixth straight session on Monday, while the Nasdaq also advanced to a closing record in choppy trade as investors gauged the U.S.-EU trade pact and prepared for a week of major market catalysts.

The Dow Jones Industrial Average (.DJI), fell 64.36 points, or 0.14%, to 44,837.56, the S&P 500 (.SPX), gained 1.13 points, or 0.02%, to 6,389.77 and the Nasdaq Composite (.IXIC), gained 70.27 points, or 0.33%, to 21,178.58.

The benchmark S&P 500 index has now notched six straight daily closing records, en route to its 15th closing record of the year. Stocks have rebounded strongly from a selloff that began in early April when Trump announced a slew of tariffs.

The S&P 500 posted 26 new 52-week highs and five new lows, while the Nasdaq Composite recorded 68 new highs and 54 new lows.

Volume on U.S. exchanges was 17.58 billion shares, compared with the 17.84 billion average for the full session over the last 20 trading days.

Major Economic Releases for Today					
Period	Event	GMT	Forecast	Previous	
JUL	Gross Domestic Product - Estimated (QoQ) (Q2)	12:00	0.60%	0.60%	
JUL	Monthly Consumer Price Index (YoY) (Jun)	6:30		2.10%	
JUL	RBA Trimmed Mean CPI (QoQ) (Q2)	6:30	0.70%	0.70%	
JUL	RBA Trimmed Mean CPI (YoY) (Q2)	6:30		2.90%	
JUL	Consumer Price Index (YoY) (Q2)	6:30	0.80%	0.90%	





Dow Jones Industrial Average

At the close in NYSE, the Dow Jones Industrial Average lost 0.14%. The best performers of the session on the Dow Jones Industrial Average were Nike Inc (NYSE:NKE), which rose 3.89% or 2.97 points to trade at 79.24 at the close. Meanwhile, NVIDIA Corporation (NASDAQ:NVDA) added 1.87% or 3.25 points to end at 176.75 and Boeing Co (NYSE:BA) was up 1.42% or 3.31 points to 236.37 in late trade.

The worst performers of the session were Travelers Companies (NYSE:TRV), which fell 2.35% or 6.14 points to trade at 254.91 at the close. Amgen Inc (NASDAQ:AMGN) declined 1.72% or 5.28 points to end at 301.30 and Verizon Communications Inc (NYSE:VZ) was down 1.67% or 0.72 points to 42.36.

NASDAQ 100

At the close in NYSE, the NASDAQ Composite index climbed 0.33%. The top performers on the NASDAQ Composite were CEA Industries Inc (NASDAQ:VAPE) which rose 589.64% to 57.58, VisionWave Holdings Inc (NASDAQ:VWAV) which was up 368.09% to settle at 11.00 and Profusa Inc (NASDAQ:PFSA) which gained 180.80% to close at 1.91.

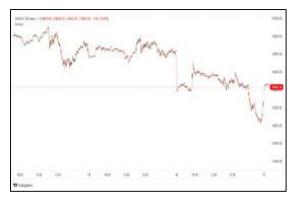
The worst performers were Quhuo Ltd (NASDAQ:QH) which was down 91.26% to 0.12 in late trade, Adaptimmune Therapeutics Plc (NASDAQ:ADAP) which lost 69.21% to settle at 0.11 and Sidus Space Inc (NASDAQ:SIDU) which was down 42.08% to 1.17 at the close.

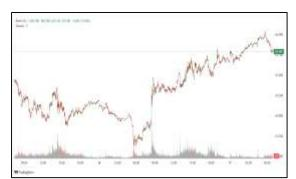
OIL

Oil extended gains on Tuesday, lifted by hopes of improved economic activity after the U.S.-EU trade deal, a potential U.S.-China tariff truce and President Donald Trump's shorter deadline for Russia to end the Ukraine war.

Brent crude futures were up 24 cents, or 0.34%, to \$70.28 a barrel by 0000 GMT, while U.S. West Texas Intermediate crude was at \$66.93 a barrel, up 22 cents, or 0.33%.













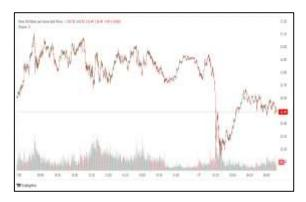
Precious and Base Metals

Gold prices were little changed on Tuesday, hovering near a three-week low, as easing fears of a global tariff war and a stronger dollar dampened bullion's safe-haven appeal.

Spot gold held its ground at \$3,311.33 per ounce, as of 0401 GMT. The precious metal hit its lowest level since July 9 in the previous session.

The dollar index (.DXY), held near a more than one-week high, making gold costlier for buyers holding other currencies.

Spot silver was down 0.2% at \$38.09 per ounce, while platinum gained 0.6% to \$1,397.80 and palladium fell 1.9% to \$1,223.02.



Traditional Agricultures

Soybeans closed the Monday session with contracts down 9 to 10 cents. The cmdtyView national average new crop Cash Bean price was down 10 1/2 cents at \$9.59 1/4.

Corn futures closed out the Monday session holding to their bearish sentiment from earlier in the day. Contracts were down 5 to 6 cents at the close. The CmdtyView national average new crop Cash Corn price was down 5 1/4 cents at \$3.71 3/4.

The wheat complex closed out the Monday session with contracts mixed. Chicago SRW futures were fractionally higher across most contracts. KC contracts faded off the midday gains, with fractional to penny losses on Monday. MPLS spring wheat was down 2 to 3 1/4 cents across most contracts.







Future Settlement Price Tuesday, July 29th , 2 0 2 5					
Instrument	Last	Net Change	High	Low	Volume
S & P 500	6,431.50	8.75	6,433.50	6,423.25	22,660.00
NASDAQ 100	23,543.00	51.75	23,552.00	23,503.00	17,686.00
Dow Jones	45,068.00	56.00	45,077.00	44,985.00	2,726.00
Gold	3,313.10	3.10	3,318.80	3,305.80	13,187.00
Silver	38.28	0.05	38.35	38.22	4,164.00
Copper	5.62	-0.17	5.85	5.43	46,958.00
Crude Oil	66.61	-0.10	67.09	66.58	10,113.00
Platinum	1,419.80	-3.00	1,467.00	1,414.90	28,909.00
Palladium	1,291.60	36.90	1,302.00	1,257.50	4,941.00
Natural Gas	3.12	0.05	3.13	3.10	3,495.00
Wheat	538-2	-2.00	538-6	536-4	2,461.00
Soy Beans	1009-0	-6.00	1012-0	1008-2	6,179.00
Corn	414-2	-2.00	414-4	412-4	9,821.00

Daily Swings (ThePivotLevels)							
	Trading Range						
Instrument	S3	S2	S1	Pivot	R1	R2	R3
Dow Jones	44,426.31	44,538.45	44,720.18	44482.3	45,014.05	45,126.19	45,307.92
S & P 500	6,345.55	6,357.04	6,372.84	6384.33	6,400.13	6,411.62	6,427.42
NASDAQ 100	23,069.76	23,131.87	23,202.06	23264.18	23,334.37	23,396.49	23,466.68
Gold	3,303.34	3,330.17	3,348.74	3375.57	3,394.14	3,420.97	3,439.54
Silver	37.67	37.87	38.11	38.31	38.55	38.75	38.99
Copper	4.99	5.21	5.41	5.63	5.83	6.05	6.25
Crude Oil	63.55	64.30	65.64	66.39	67.73	68.48	69.82
Platinum	1,353.14	1,384.02	1,405.24	1,436.1	1,457.34	1,488.22	1,509.44
Palladium	1,224.16	1,240.83	1,268.66	1,285.3	1,313.16	1,329.83	1,357.66
Natural Gas	2.92	2.99	3.05	3.18	3.18	3.25	3.31
Wheat	526.09	529.17	533.84	536.92	541.59	544.67	549.34
Cotton	67.29	67.67	68.01	68.39	68.73	69.11	69.45
Corn	403.00	407.75	410.25	415.00	417.50	422.25	424.75

<u>Source</u>: - News & Quotes (Reuters, Investing, Bloomberg, FXStreet, Barchart)

Disclaimer: This document has been prepared by IGI Finex Securities Limited and is for information purposes only. Whilst every effort has been made to ensure that all the information (including any recommendations or opinions expressed) contained in this document (the information) is not misleading or unreliable, IGI Finex Securities Limited makes no representation as to the accuracy or completeness of the information. Neither IGI Finex Securities Limited nor any director, officer or employee of IGI Finex Securities Limited shall in any manner be liable or responsible for any loss that may be occasioned as consequence of a party relying on the information. This document takes no account of the investment objectives, financial situation and particular needs of investors, who shall seek further professional advice before making any investment decision. This document and the information may not be reproduced, distributed or published by any recipient for any purpose.





Contact Details

Commodity Team

Zaeem Haider Khan	Head of Commodities	Tel: (+92-21) 35301405	zaeem.haider@igi.com.pk
Shakeel Ahmad	Branch Manager – Faisalabad	Tel: (+92-41) 2540843-45	shakeel.ahmad1@igi.com.pk
Ehsan Ul Haq	Trader – Lahore	Tel: (+92-42) 3830559-68	ehsan.haq@igi.com.pk
Dil Muhammad	Trader – Lahore	Tel: (+92-41) 2540843-45	dil.muhammad@igi.com.pk
Inamullah Shakir	Trader – Islamabad	Tel: (+92-21) 32429613-14	inam.ullah@igi.com.pk
Sheikh Muhammad Imran	Trader – Karachi	Tel: (+92-21) 35301684	imran.ahmed@igi.com.pk
Asif Saleem	Branch Manager – Rahim Yar Khan	Tel: (+92-68) 5871652-6	asif.saleem@igi.com.pk
Mahtab Ali	Branch Manager – Multan	Tel: (+92-61) 4512003	mahtab.ali@igi.com.pk

Research Team

Abdullah Farhan	Head of Research	Tel: (+92-21) 111-234-234 Ext: 912	abdullah.farhan@igi.com.pk
Sakina Makati	Research Analyst	Tel: (+92-21) 111-234-234 Ext: 810	sakina.makati@igi.com.pk
Laraib Nisar	Research Analyst	Tel: (+92-21) 111-234-234 Ext: 974	laraib.nisar@igi.com.pk
Sania Bajwa	Research Analyst	Tel: (+92-21) 111-234-234 Ext: 569	sania.bajwa@igi.com.pk
Sufyan Siddiqui	Database Officer	Tel: (+92-21) 111-234-234 Ext: 888	sufyan.siddiqui@igi.com.pk

IGI Finex Securities Limited

Trading Rights Entitlement Certificate (TREC) Holder of Pakistan Stock Exchange Limited | Corporate member of Pakistan Mercantile Exchange Limited Website: www.igisecurities.com.pk

Head Office	Lahore Office	Islamabad Office
Suite No 701-713, 7th Floor, The Forum, G-20,	Shop # G-009, Ground Floor,	3 rd Floor, Kamran Centre,
Khayaban-e-Jami Block-09, Clifton, Karachi-75600	Packages Mall	Block- B, Jinnah Avenue, Blue Area
UAN: (+92-21) 111-444-001 (+92-21) 111-234-234	Tel: (+92-42) 38303560-69	Tel: (+92-51) 2604861-2, 2604864, 2273439
Fax: (+92-21) 35309169, 35301780	Fax: (+92-42) 38303559	Fax: (+92-51) 2273861
	:	
	Faisalabad Office	Rahim Yar Khan Office
	Office No. 2, 5 & 8, Ground Floor, The	Plot # 12, Basement of Khalid Market,
	Regency International 949, The Mall	Model Town, Town Hall Road
	: Faisalabad	: Tel: (+92-68) 5871652-3
	Tel: (+92-41) 2540843-45	Fax: (+92-68) 5871651
	;	:
	Multan Office	:
	Mezzanine Floor, Abdali Tower,	
	Abdali Road	
	Tel: (92-61) 4512003, 4571183	:
		;

IGI Finex Securities Limited © Copyright 2024 IGI Finex Securities Limited

