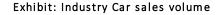
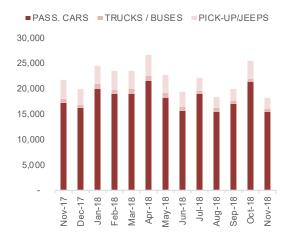
Day Break

Wednesday, 12 December 2018

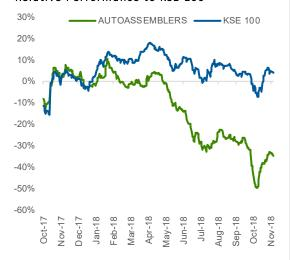


Sector Update





Relative Performance to KSE 100



Source: Bloomberg, PSX & IGI Research

Suleman Ashraf

Research Analyst

suleman.ashraf@igi.com.pk Tel: (+92-21) 111-234-234 Ext.: 957

Automobile Assemblers

Nov-18: Industry volumes dopped by 15%MoM to 163k units as sales of major segments wanes

- The latest sales data released by Pakistan Automotive Manufacturers Association (PAMA), shows industry sales volume declined by 8%YoY to 163.6k units while also witnessing a decrease of 15% on monthly basis. Similarly, on cumulative basis, for 5MFY19 sales have weakened by 4%YoY to 886k units. The decline is attributed to high interest rates and impact of non-tax filer in our view.
- With respect to company wise, PSMC witnessed substantial decline of 37%MoM in its volumes to 8.5k units, followed by HCAR, reporting a decline of 31%MoM to 3.5k units. Sales of INDU also decreased by 15%MoM to 5.5k units.
- We maintain a 'BUY' call on INDU with our revised Dec-19 target price of PKR 1,485/share, after incorporating risk free rate of 10.5%. The company is currently trading at FY19E P/E of 7.3x and offers a dividend yield of 9.6% with an upside of +25%.

Industry sales recorded at 163k units as major segments reported decline in their volumes

The latest sales data released by Pakistan Automotive Manufacturers Association (PAMA), shows industry sales volume declined by 8%YoY to 163.6k units while also witnessing a decrease of 15% on monthly basis. Similarly, on cumulative basis, for 5MFY19 sales have weakened by 4%YoY to 886k units. The decline is attributed to high interest rates and impact of non-tax filer in our view.

Segment wise, major drop was witnessed in sales of tractor and pickup segment, down by 40%MoM while 3/W segment recorded increase in sales volume by 10%MoM. Similarly, passenger car segment, reported decrease in volumes by 28%MoM as 800<x<1300cc engine category showcased negative growth of 35%MoM.

Exhibit:

|--|

IVIONTINI PAIVIA Sale	25						
UNITS	Nov-18	Oct-18	MoM	Nov-17	YoY	5MFY19	5MFY18
=>1300	8,426	10,644	-21%	8,087	4%	45,720	40,437
800 <x<1000< td=""><td>3,250</td><td>4,958</td><td>-34%</td><td>5,667</td><td>-43%</td><td>20,061</td><td>27,453</td></x<1000<>	3,250	4,958	-34%	5,667	-43%	20,061	27,453
1000 <x<1300< td=""><td>3,658</td><td>5,740</td><td>-36%</td><td>3,479</td><td>5%</td><td>22,116</td><td>19,385</td></x<1300<>	3,658	5,740	-36%	3,479	5%	22,116	19,385
PASS. CARS	15,334	21,342	-28%	17,233	-11%	87,897	87,275
TRUCKS / BUSES	638	658	-3%	674	-5%	3,301	3,850
PICK-UP/JEEPS	2,108	3,508	-40%	3,858	-45%	12,746	17,627
TRACTOR	3,750	6,348	-41%	5,556	-33%	23,829	27,313
2/W	137,001	156,399	-12%	144,225	-5%	735,256	751,623
3/W	4,769	4,330	10%	6,366	-25%	23,869	33,122
TOTAL	163,600	192,585	-15%	177,912	-8%	886,898	920,810

Source: PAMA, IGI Research



Major OEM's reported drop in volumes

With respect to company wise, PSMC witnessed substantial decline of 37%MoM in its volumes to 8.5k units, followed by HCAR, reporting a decline of 31%MoM to 3.5k units. Sales of INDU also decreased by 15%MoM to 5.5k units.

HCAR: Sales of Civic/City leading the growth while BRV depicting a declining trend

For the month of Nov-18, sales of Civic/City stood at 3.2k units down by 30%MoM, while sales of BRV declined to 300 units. On cumulative basis for the 8-month period total sales are up by +6%YoY to 34.3k units, led by healthy sales of Civic/City, clocking at 30.5k units (+17%YoY) while arresting the decline of 41%YoY of BRV (3.8k units)

INDU: High margin segment showcased negative growth; Corolla supporting company's volumes

The company registered a volumetric decline of 15%MoM to 5.5k units as sales decreased across all its units. To mention, corolla sales decreased by 12%MoM to 4.9k units, while in the high margin segment, sales of Hilux and Fortuner each posted negative growth of 46%/9%MoM to 286/236 units. For the 5MFY19, total sales volume for the company increased by +7%YoY to 27k units backed by positive growth of +10%YoY in Corolla with Hilux and Fortuner coming as laggards (cumulatively down by 12%YoY).

PSMC: Sales plummeted by 37%MoM to 8.5k units; cumulative sales for 11MCY18 up by +6%YoY to 126k units

PSMC sales suffered a decline of +37%MoM to 8.5k units, taking total sales for the 11MCY18 to 126k units, up by +6%YoY. For the month of Nov-18, sales of Wagon R/Cultus/Swift were down by 37%/36%/42%MoM to 2.1k/1.5k/0.31k units. In the light commercial vehicle segment, Ravi and Bolan also reported decline of 41%/36%MoM to 1.3k/1.1k units.

Exhibit: Automobile sales composition-Nov-18





Source: PBS, SBP, IGI Research

Recommendation

We maintain a 'BUY' call on INDU with our revised Dec-19 target price of PKR 1,485/share, after incorporating risk free rate of 10.5%. The company is currently trading at FY19E P/E of 7.3x and offers a dividend yield of 9.6% with an upside of +25%.



Important Disclaimer and Disclosures

Research Analyst(s) Certification: The Research Analyst(s) hereby certify that the views about the company/companies and the security/securities discussed in this report accurately reflect his or her or their personal views and that he/she has not received and will not receive direct or indirect compensation in exchange for expressing specific recommendations or views in this report. The analyst(s) is principally responsible for the preparation of this research report and that he/she or his/her close family/relative does not own 1% or more of a class of common equity securities of the following company/companies covered in this report.

Disclaimer: The information and opinions contained herein are prepared by IGI Finex Securities Limited and is for information purposes only. Whilst every effort has been made to ensure that all the information (including any recommendations or opinions expressed) contained in this document (the information) is not misleading or unreliable, IGI Finex Securities Limited makes no representation as to the accuracy or completeness of the information. Neither, IGI Finex Securities Limited nor any director, officer or employee of IGI Finex Securities Limited shall in any manner be liable or responsible for any loss that may be occasioned as consequence of a party relying on the information. This document takes no account of the investment objectives, financial situation and particular needs of investors, who shall seek further professional advice before making any investment decision. This document and the information may not be reproduced, distributed or published by any recipient for any purpose. This report is not directed or intended for distribution to, or use by any person or entity not a client of IGI Finex Securities Limited, else directed for distribution.

Rating system: IGI Finex Securities employs three tier ratings system, depending upon expected total return (return is defined as capital gain exclusive of tax) of the security in stated time period, as follows:

Recommendation	Rating System
Buy	If target price on aforementioned security(ies) is more than 10%, from its last closing price(s)
Hold	If target price on aforementioned security(ies) is in between -10% and 10%, from its last closing price(s)
Sell	If target price on aforementioned security(ies) is less than -10%, from its last closing price(s)

Time Horizon: Dec - 2019

Valuation Methodology: The analyst(s) has used following valuation methodology to arrive at the target price of the said security (ies):

(Discounted Cash Flow)

Risk: Investment in securities are subject to economic risk, market risk, interest rate risks, currency risks, and credit risks, political and geopolitical risks. The performance of company (ies) covered herein might unfavorably be affected by multiple factors including, business, economic, and political conditions. Hence, there is no assurance or guarantee that estimates, recommendation, opinion, etc. given about the security (ies)/company (ies) in the report will be achieved.

Basic Definitions and Terminologies used: Target Price: A price target is the projected price level of a financial security stated by an investment analyst or advisor. It represents a security's price that, if achieved, results in a trader recognizing the best possible outcome for his investment, Last Closing: Latest closing price, Market Cap.: Market capitalization is calculated by multiplying a company's shares outstanding by current trading price. EPS: Earnings per Share. DPS: Dividend per Share. ROE: Return on equity is the amount of net income returned as a percentage of shareholders' equity. P/E: Price to Earnings ratio of a company's share price to its per-share earnings. P/B: Price to Book ratio used to compare a stock's market value to its book value. DY: The dividend yield is dividend per share, divided by the price per share. CY/FY: Calendar/Fiscal/Financial Year. YoY/ QoQ/ MoM: Year-on-Year, Quarter-on-Quarter, Month-on-Month. Th /Mn /Bn /Tn: Thousands/Million/Trillion.

IGI Finex Securities Limited

Research Analyst(s)

Research Identity Number: BRP009 © Copyright 2018 IGI Finex Securities Limited







Contact Details

Research Team

Saad Khan Head of Research Tel: (+92-21) 111-234-234 Ext: 810 saad.khan@igi.com.pk Abdullah Farhan Senior Analyst Tel: (+92-21) 111-234-234 Ext: 912 abdullah.farhan@igi.com.pk Suleman Ashraf Research Analyst Tel: (+92-21) 111-234-234 Ext: 957 suleman.ashraf@igi.com.pk Muhammad Saad Research Analyst muhammad.saad@igi.com.pk Tel: (+92-21) 111-234-234 Ext: 816 Umesh Solanki Database Manager umesh.solanki@igi.com.pk Tel: (+92-21) 111-234-234 Ext: 974

Equity Sales

Faisal Jawed Khan Head of Equities Tel: (+92-21) 35301779 faisal.jawed@igi.com.pk Zaeem Haider Khan Regional Head (North) Tel: (+92-42) 35777863-70 zaeem.haider@igi.com.pk Muhammad Naveed Regional Manager (Islamabad & Upper North) muhammad.naveed@igi.com.pk Tel: (+92-51) 2604861-62 Irfan Ali Regional Manager (Faisalabad) Tel: (+92-41) 2540843-45 irfan.ali@igi.com.pk Asif Saleem Branch Manager (RY Khan) Tel: (+92-68) 5871652-56 asif.saleem@igi.com.pk Mehtab Ali Branch Manager (Multan) Tel: (+92-61) 4512003 mahtab.ali@igi.com.pk Zeeshan Kayani Branch Manager (Abbottabad) Tel: (+92-992) 408243-44 zeeshan.kayani@igi.com.pk Ihsan Mohammad Branch Manager (Peshawar) ihsan.mohammad@igi.com.pk Tel: (92-91) 5253035

IGI Finex Securities Limited

Trading Rights Entitlement Certificate (TREC) Holder of Pakistan Stock Exchange Limited | Corporate member of Pakistan Mercantile Exchange Limited

Head Office

Suite No 701-713, 7th Floor, The Forum, G-20, Khayaban-e-Jami Block-09, Clifton, Karachi-75600 UAN: (+92-21) 111-444-001 | (+92-21) 111-234-234

Fax: (+92-21) 35309169, 35301780 Website: www.igisecurities.com.pk

Stock Exchange Office

Room # 134, 3rd Floor, Stock Exchange Building, Stock Exchange Road, Karachi.

Tel: (+92-21) 32429613-4, 32462651-2

Fax: (+92-21) 32429607

Lahore Office

Shop # G-009, Ground Floor, Packages Mall Tel: (+92-42) 38303560-69 Fax: (+92-42) 38303559

Faisalabad Office

Room #: 515-516, 5th Floor, State Life Building, 2- Liaqat Road Tel: (+92-41) 2540843-45 Fax: (+92-41) 2540815

Multan Office

Mezzanine Floor, Abdali Tower, Abdali Road Tel: (92-61) 4512003, 4571183

Peshawar Office

2nd Floor, The Mall Tower, 35 The Mall Saddar Cantt. Tel: (92-91) 5273035, 5223882

Islamabad Office

Mezzanine Floor, Office 5, 6 & 7, Kashmir Plaza, Block- B, Jinnah Avenue, Blue Area Tel: (+92-51) 2604861-2, 2604864, 2273439 Fax: (+92-51) 2273861

Rahim Yar Khan Office

Plot # 12, Basement of Khalid Market, Model Town, Town Hall Road Tel: (+92-68) 5871652-3 Fax: (+92-68) 5871651

Abbottabad Office

Ground Floor, Al Fatah Shopping Center,
Opp. Radio Station, Mansehra Road
Tel: (+92-99) 2408243 - 44

Sialkot Office

Suite No. 10 & 11, 1st Floor, Soni Square, Mubarik Pura Tel: (+92-52) 3258028

IGI Finex Securities Limited

Research Analyst(s)

Research Identity Number: BRP009 © Copyright 2018 IGI Finex Securities Limited



