# Day Break

Thursday, 21 June 2018



# COMPANY UPDATE

Honda Atlas Cars (Pakistan) Limited Automobile Assembler			
	Recommendation	BUY	
	Target Price:	584.0	
	Last Closing: 20-Jun-18	335.4	
	Upside:	74.1	
	Valuation Methodology:	Discounted Cash Flow (DCF)	

Time Horizon:			Dec-18
Market Data			
Bloomberg Tkr.		Н	CARPA
Shares (mn)			142.8
Free Float Shares (mn)			28.6
Free Float Shares (%)			20.0%
Market Cap (PKRbn   ÚSDmn)		47.9	394.2
Exchange		· k	(SE 100
Price Info.	90D	06M	12M
Abs. Return	(29.7)	(33.1)	(59.5)
Lo	335.4	335.4	335.4
Hi	514.6	559.0	867.7
<b>Key Company Financials</b>			

FY19E

93.4

6.4

FY20F

92.8

5.9

FY21F

96.7

5.8

Period End: Mar	
PKRbn	FY18A
Total Revenue	91.5
Net Income	6.5
EPS (PKR)	45.5
DPS (PKR)	22.8

EPS (PKK)	45.5	44.7	41.4	40.7	
DPS (PKR)	22.8	17.9	16.6	16.3	
Total Assets	58.8	62.8	67.5	74.2	
Total Equity	17.1	20.9	24.5	27.9	
Key Financial R	Key Financial Ratios				
ROE(%)	38.0	30.6	24.2	20.8	
P/E (x)	7.4	7.5	8.1	8.2	
P/B (x)	13.5	2.8	2.3	2.0	
DY (%)	6.8	5.3	4.9	4.9	

### Relative Price Performance



### About the Company

The Company was incorporated on November 04, 1992 and commenced commercial production from July 1994. The principal activities are the assembling and progressive manufacturing and sale of Honda vehicles and spare parts.

Source: Bloomberg, PSX & IGI Research

# Suleman Ashraf

Research Analyst Suleman.ashraf@igi.com.pk Tel: (+92-21) 111-234-234 Ext.: 957

# Automobile Assembler

# **HCAR:** Meek performance showcased; profitability up by +6%YoY to PKR 6.5bn (EPS: PKR 45.5) for FY18

- We revisit our investment case on HCAR wherein we have revised our earnings estimates after incorporating financial year account (FY18) and budgetary measures. The company reported profitability of PKR 6.5bn (EPS: PKR 45.5) v/s PKR 6.1bn (EPS: PKR 43) during last year (FY17) along with the cash dividend of PKR 22.75/share.
- Our earnings estimates for FY19E/FY20F/FY21F (44.7/41.4/40.6)/share after incorporating financial accounts and measures introduced in finance act 2018-19.
- We have a "BUY" call on the scrip with our revised Dec-18 target price of PKR 584/share, offering +74% upside from its last closing. The company is currently trading at FY19E P/E of 7.5 x and offers a dividend yield of 5.3%.

We revisit our investment case on HCAR wherein we have revised our earnings estimates after incorporating financial year account (FY18) and budgetary measures. The company reported profitability of PKR 6.5bn (EPS: PKR 45.5) v/s PKR 6.1bn (EPS: PKR 43) during last year (FY17) along with the cash dividend of PKR 22.75/share. The overall stock performance remained volatile, underperformed by 31%YoY against the benchmark index. In addition, the company during the year made investment of PKR 1.3bn to increase its capacity and enhance its in-house manufacturing capability. With respect to budgetary measures, imposition of super tax will dent earnings in the short term whereas gradual reduction in corporate tax rate by 1% each year will ease down effective tax. Moreover, recent ban on non-filers will have major repercussions and we expect sales to suffer in short to medium term. In light of these factors, our earnings estimates for FY19E/FY20F/FY21F stands at PKR (44.7/41.4/40.6)/share, resulting in downward revision in our target price from PKR 623.9/share to PKR 584.0/share.

# Volumetric growth and investments gain lifted earnings by +6%YoY to PKR 6.5bn (EPS: PKR 45.5)

For FY18 the company reported profitability of PKR 6.5bn (EPS: PKR 45.5) slightly up by +6%YoY attributed to multiple factors a) substantial increase of +42%YoY in volumes and b) gain (PKR 0.9bn) on sales of investments. However, the impact was partially arrested owing to heavy discounts (PKR ~1bn) coupled with rising input costs (PKR depreciation against USD), which altogether compressed margins (down by 310bps) and hence dampened profitability.

### Net sales recorded at PKR 91bn (+44%YoY) as sales peaked 50k units

During the year the company attained peak sales of 50k units led by healthy sales of Civic, up by +29%YoY to 20k units, followed by sales of City (face-lift model), slightly up by +6%YoY to 21k units. In addition, further lift in volumes was supported by BR-V (contributing 18% in sales mix) with sales recorded at 9k units. As a result, net sales for the year clocked in at PKR 91bn v/s PKR 63bn last year.

### Weakened currency and heavy discounts squeezed gross margins by 310bps


Gross margins during the year followed declining trend, sliding down by 310bps to 11.4% on the back of rising input costs (PKR depreciation). Although the company reciprocated with the increase in prices twice during the year but the impact was not fully passed on. Moreover, heavy discounts amounting to PKR 1.0bn (owing to late delivery after two

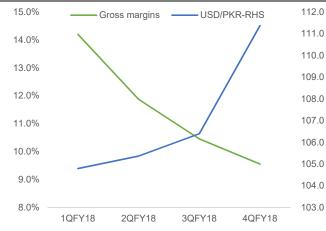


Part of |G| Financial Services

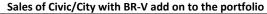


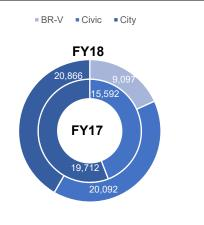
months) coupled with increase (+31%YoY) in commissions chipped away sales of the company, thereby impacting topline and hence the margins.





#### Exhibit:





Source: IGI Research, Company Accounts

### Substantial gain on sale of investments propped up profitability by PKR 0.9bn

Backed by ample liquidity (PKR $^{\sim}$  200/share) with cash tied up in treasury bills/ funds the company realized a profit of PKR 0.94bn on the sale of investments, which provided some respite to the profitability.

# Earnings to witness slowdown amid rising headwinds and uncertainty

Our earnings estimates for FY19E/FY20F/FY21F stands at PKR (44.7/41.4/40.7)/share after incorporating financial accounts and measures introduced in finance act 2018-19 vis a vis super tax charge (for FY19 the charge will be PKR  $^{\circ}$ 0.5bn inclusive of PKR 0.27bn of FY18) and corresponding reduction in corporate tax rate.

In addition, with the ban imposed on non-filers and competition to kick-in sales volume will suffer amid sluggish growth. More so, following recent PKR depreciation we expect company to undergo price hike in the near future during FY19 and have adjusted our pricing assumption henceforth. Nevertheless, gross margins will remain shaky; however with the company, having made investment to increase its localization and taking initiatives as per se (enhancing in-house manufacturing capability) this may provide some relief and overcome reliance on imported raw material to a certain extent.

## Recommendation

We have a **"BUY"** call on the scrip with our revised Dec-18 target price of PKR 584/share, offering +74% upside from its last closing. The company is currently trading at FY19E P/E of 7.5 x and offers a dividend yield of 5.3%.



# **Important Disclaimer and Disclosures**

Research Analyst(s) Certification: The Research Analyst(s) hereby certify that the views about the company/companies and the security/securities discussed in this report accurately reflect his or her or their personal views and that he/she has not received and will not receive direct or indirect compensation in exchange for expressing specific recommendations or views in this report. The analyst(s) is principally responsible for the preparation of this research report and that he/she or his/her close family/relative does not own 1% or more of a class of common equity securities of the following company/companies covered in this report.

**Disclaimer:** The information and opinions contained herein are prepared by IGI Finex Securities Limited and is for information purposes only. Whilst every effort has been made to ensure that all the information (including any recommendations or opinions expressed) contained in this document (the information) is not misleading or unreliable, IGI Finex Securities Limited makes no representation as to the accuracy or completeness of the information. Neither, IGI Finex Securities Limited nor any director, officer or employee of IGI Finex Securities Limited shall in any manner be liable or responsible for any loss that may be occasioned as consequence of a party relying on the information. This document takes no account of the investment objectives, financial situation and particular needs of investors, who shall seek further professional advice before making any investment decision. This document and the information may not be reproduced, distributed or published by any recipient for any purpose. This report is not directed or intended for distribution to, or use by any person or entity not a client of IGI Finex Securities Limited, else directed for distribution.

Rating system: IGI Finex Securities employs three tier ratings system, depending upon expected total return (return is defined as capital gain exclusive of tax) of the security in stated time period, as follows:

Recommendation Rating System	
Buy If target price on aforementioned security(ies) is more than 10%, from its last closing price(s)	
Hold	If target price on aforementioned security(ies) is in between -10% and 10%, from its last closing price(s)
Sell	If target price on aforementioned security(ies) is less than -10%, from its last closing price(s)

Time Horizon: Dec - 2018

Valuation Methodology: The analyst(s) has used following valuation methodology to arrive at the target price of the said

security (ies):

(Discounted Cash Flow)

**Risk:** Investment in securities are subject to economic risk, market risk, interest rate risks, currency risks, and credit risks, political and geopolitical risks. The performance of company (ies) covered herein might unfavorably be affected by multiple factors including, business, economic, and political conditions. Hence, there is no assurance or guarantee that estimates, recommendation, opinion, etc. given about the security (ies)/company (ies) in the report will be achieved.

Basic Definitions and Terminologies used: Target Price: A price target is the projected price level of a financial security stated by an investment analyst or advisor. It represents a security's price that, if achieved, results in a trader recognizing the best possible outcome for his investment, Last Closing: Latest closing price, Market Cap.: Market capitalization is calculated by multiplying a company's shares outstanding by current trading price. EPS: Earnings per Share. DPS: Dividend per Share. ROE: Return on equity is the amount of net income returned as a percentage of shareholders' equity. P/E: Price to Earnings ratio of a company's share price to its per-share earnings. P/B: Price to Book ratio used to compare a stock's market value to its book value. DY: The dividend yield is dividend per share, divided by the price per share. CY/FY: Calendar/Fiscal/Financial Year. YoY/ QoQ/ MoM: Year-on-Year, Quarter-on-Quarter, Month-on-Month. Th /Mn /Bn /Tn: Thousands/Million/Trillion.

IGI Finex Securities Limited

Research Analyst(s)

Research Identity Number: BRP009 © Copyright 2018 IGI Finex Securities Limited







# **Contact Details**

Saad Khan	Head of Research	Tel: (+92-21) 111-234-234 Ext: 810	saad.khan@igi.com.pk
Abdullah Farhan	Senior Analyst	Tel: (+92-21) 111-234-234 Ext: 912	abdullah.farhan@igi.com.pk
Syed Daniyal Adil	Research Analyst	Tel: (+92-21) 111-234-234 Ext: 973	daniyal.adil@igi.com.pk
Suleman Ashraf	Research Analyst	Tel: (+92-21) 111-234-234 Ext: 957	suleman.ashraf@igi.com.pk
Muhammad Saad	Research Analyst	Tel: (+92-21) 111-234-234 Ext: 816	muhammad.saad@igi.com.pk
Umesh Solanki	Database Manager	Tel: (+92-21) 111-234-234 Ext: 974	umesh.solanki@igi.com.pk

### **Equity Sales**

Faisal Jawed Khan	Head of Equities	Tel: (+92-21) 35301779	faisal.jawed@igi.com.pk
Zaeem Haider Khan	Regional Head (North)	Tel: (+92-42) 35777863-70	zaeem.haider@igi.com.pk
Muhammad Naveed	Regional Manager (Islamabad & Upper North)	Tel: (+92-51) 2604861-62	muhammad.naveed@igi.com.pk
Irfan Ali	Regional Manager (Faisalabad)	Tel: (+92-41) 2540843-45	irfan.ali@igi.com.pk
Asif Saleem	Branch Manager (RY Khan)	Tel: (+92-68) 5871652-56	asif.saleem@igi.com.pk
Mehtab Ali	Branch Manager (Multan)	Tel: (+92-61) 4512003	mahtab.ali@igi.com.pk
Zeeshan Kayani	Branch Manager (Abbottabad)	Tel: (+92-992) 408243-44	zeeshan.kayani@igi.com.pk
Ihsan Mohammad	Branch Manager (Peshawar)	Tel: (92-91) 5253035	ihsan.mohammad@igi.com.pk

### **IGI Finex Securities Limited**

Trading Rights Entitlement Certificate (TREC) Holder of Pakistan Stock Exchange Limited | Corporate member of Pakistan Mercantile Exchange Limited

### **Head Office**

Suite No 701-713, 7th Floor, The Forum, G-20, Khayaban-e-Jami Block-09, Clifton, Karachi-75600 UAN: (+92-21) 111-444-001 | (+92-21) 111-234-234 Fax: (+92-21) 35309169, 35301780

Fax: (+92-21) 35309169, 35301780 Website: www.igisecurities.com.pk

### Stock Exchange Office

Room # 719, 7th Floor, PSX Building, Stock Exchange Road, Karachi. Tel: (+92-21) 32429613-4, 32462651-2, Fax: (+92-21) 32429607

### Lahore Office

5-F.C.C. Ground Floor, Syed Maratib Ali Road, Gulberg II Tel: (+92-42) 35777863-70, 35876075-76 Fax: (+92-42) 35763542

### Faisalabad Office

Room #: 515-516, 5th Floor, State Life Building, 2- Liaqat Road Tel: (+92-41) 2540843-45 Fax: (+92-41) 2540815

### Multan Office

Mezzanine Floor, Abdali Tower, Abdali Road Tel: (92-992) 408243 - 44

### Peshawar Office

2nd Floor, The Mall Tower, 35 The Mall Peshawar Cantt. Tel: (92-91) 5253035, 5278448

### Islamabad Office

Mezzanine Floor, Office 5, 6 & 7, Kashmir Plaza, Block- B, Jinnah Avenue, Blue Area Tel: (+92-51) 2604861-2, 2604864, 2273439 Fax: (+92-51) 2273861

### Rahim Yar Khan Office

Plot # 12, Basement of Khalid Market, Model Town, Town Hall Road Tel: (+92-68) 5871653-6, 5871652 Fax: (+92-68) 5871651

### Abbottabad Office

Ground Floor, Al Fatah Shoppinig Center , Opp. Radio Station, Mansehra Road Tel: (+92-99) 2408243 - 44

### Sialkot Office

Suite No. 10 & 11, 1st Floor, Soni Square, Mubarik Pura Tel: (+92-52) 3258437, 3258762

IGI Finex Securities Limited Research Analyst(s)

Research Identity Number: BRP009 © Copyright 2018 IGI Finex Securities Limited



