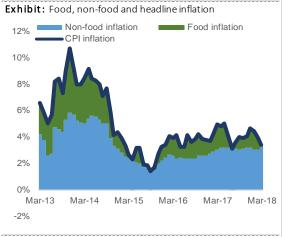
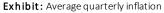
Day Break

Monday, 02 April 2018

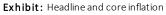


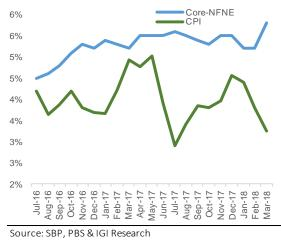
Economy











Syed Daniyal Adil

Research Analyst daniyal.adil@igi.com.pk Tel: (+92-21) 111-234-234 Ext.: 973

Part of IG Financial Services



Inflation Sluggish food inflation subdues headline

For the month of Mar-18, headline inflation rose by +3.25%YoY against +4.94%YoY in the same period last year

- Prices of perishables declined by 7.17%YoY, bringing growth in prices of food basket down to +0.09%YoY in Mar-18
- Non-food inflation is up 5.44%YoY for the month of Mar-18, taking 9MFY18 average inflation to +5.03%YoY compared to +4.19%YoY in the same period last year
- Core inflation rose by +5.80%YoY, a +60bps increase MoM
- With the month of Ramadan visible in the horizon, expected increase in government spending as is the case pre-election as well as recent episode of PKR depreciation, we expect 4QFY18 to post higher inflation compared to the previous three quarters of FY18

Mar-18 inflation clocks in at +3.80%YoY

inflation

For the month of Mar-18, headline inflation rose by +3.25%YoY against +4.94%YoY in the same period last year. This brings 9MFY18 average inflation to +3.78%YoY. Barring the house rent index (HRI), the largest contributor to inflation was education index with a percentage point impact of +0.69 to total inflation.

Decline in prices of perishables pulls down food inflation

Food inflation had been posting moderate growth in the past few months with 8MFY18 average at +2.24%YoY on the back of rising prices of perishable food items (up \sim 21% on average). However, for the month of Mar-18, prices of perishables declined by 7.17%YoY, bringing growth in prices of food basket down to +0.09%YoY and dragging 9MFY18 average food inflation to +2.00%YoY compared to +3.80 in same period last year.

Education index continues to grow at a rapid pace


Non-food inflation is up +5.44%YoY for the month of Mar-18, taking 9MFY18 average inflation to +5.03%YoY compared to +4.19%YoY in the same period last year. Main contributors to non-food inflation in the 9MFY18 have been HRI (up +6.37%YoY), transport index (up +4.41%YoY) and education index (up +12.10%YoY). Furthermore, it must be highlighted that despite a meagre 3.94% weightage in CPI index, education index contributed 0.69 ppt to the total inflation in Mar-18 due to a +17.60%YoY rise in the index.

Exhibit:

Inflation Break-up; Non-food (utilities & HRI pulling up inflation)

					• •			
(ppt)	Mar-18	Feb-18	Jan-18	Avg. 9MFY18	Mar-17	Feb-17	Jan-17	Avg. 9MFY17
Food	0.03	0.89	1.50	0.81	2.07	1.49	1.07	1.57
Non-Food	3.28	2.92	2.93	2.99	2.87	2.73	2.60	2.46
Energy	0.50	0.45	0.44	0.36	0.34	0.10	-0.09	0.00
Utilities	1.74	1.43	1.44	1.42	1.29	1.40	1.47	1.31
HRI	1.05	1.06	1.05	1.23	1.26	1.27	1.27	1.20
Total	3.3	3.8	4.4	3.8	4.9	4.2	3.7	4.0

Source: IGI Research, SBP, PBS





Core inflation up by +60bps MoM

During the month, core inflation rose by +5.80%YoY, a +60bps increase MoM. This underlying demand pull inflationary pressure reflects the impact that subdued food and energy prices has had on headline inflation and underlines the risk of faster inflation growth in case of changes in food and energy prices.

Multiple sources of inflation expected in 4QFY18

Food prices have been contained for most of FY18 and oil prices have also remained range bound with local motor fuel prices to fall by PKR 2.07 for the month of Mar-18 after successive price increases due to higher international oil prices in preceding months. However, with the month of Ramadan visible in the horizon, expected increase in government spending as is the case pre-election as well as recent episode of PKR depreciation, we expect 4QFY18 to post higher inflation compared to the previous three quarters of FY18.





Important Disclaimer and Disclosures

Research Analyst(s) Certification: The Research Analyst(s) hereby certify that the views about the company/companies and the security/securities discussed in this report accurately reflect his or her or their personal views and that he/she has not received and will not receive direct or indirect compensation in exchange for expressing specific recommendations or views in this report. The analyst(s) is principally responsible for the preparation of this research report and that he/she or his/her close family/relative does not own 1% or more of a class of common equity securities of the following company/companies covered in this report.

Disclaimer: The information and opinions contained herein are prepared by IGI Finex Securities Limited and is for information purposes only. Whilst every effort has been made to ensure that all the information (including any recommendations or opinions expressed) contained in this document (the information) is not misleading or unreliable, IGI Finex Securities Limited makes no representation as to the accuracy or completeness of the information. Neither, IGI Finex Securities Limited nor any director, officer or employee of IGI Finex Securities Limited shall in any manner be liable or responsible for any loss that may be occasioned as consequence of a party relying on the information. This document takes no account of the investment objectives, financial situation and particular needs of investors, who shall seek further professional advice before making any investment decision. This document and the information may not be reproduced, distributed or published by any recipient for any purpose. This report is not directed or intended for distribution to, or use by any person or entity not a client of IGI Finex Securities Limited, else directed for distribution.

Rating system: IGI Finex Securities employs three tier ratings system, depending upon expected total return (return is defined as capital gain exclusive of tax) of the security in stated time period, as follows:

Recommendation	Rating System
Buy	If target price on aforementioned security(ies) is more than 10%, from its last closing price(s)
Hold	If target price on aforementioned security(ies) is in between -10% and 10%, from its last closing price(s)
Sell	If target price on aforementioned security(ies) is less than -10%, from its last closing price(s)

Risk: Investment in securities are subject to economic risk, market risk, interest rate risks, currency risks, and credit risks, political and geopolitical risks. The performance of company (ies) covered herein might unfavorably be affected by multiple factors including, business, economic, and political conditions. Hence, there is no assurance or guarantee that estimates, recommendation, opinion, etc. given about the security (ies)/company (ies) in the report will be achieved.

Basic Definitions and Terminologies used: Target Price: A price target is the projected price level of a financial security stated by an investment analyst or advisor. It represents a security's price that, if achieved, results in a trader recognizing the best possible outcome for his investment, Last Closing: Latest closing price, Market Cap.: Market capitalization is calculated by multiplying a company's shares outstanding by current trading price. EPS: Earnings per Share. DPS: Dividend per Share. ROE: Return on equity is the amount of net income returned as a percentage of shareholders' equity. P/E: Price to Earnings ratio of a company's share price to its per-share earnings. P/B: Price to Book ratio used to compare a stock's market value to its book value. DY: The dividend yield is dividend per share, divided by the price per share. CY/FY: Calendar/Fiscal/Financial Year. YoY/ QoQ/ MoM: Year-on-Year, Quarter-on-Quarter, Month-on-Month. Th /Mn /Bn /Tr: Thousands/Million/Trillion.

IGI Finex Securities Limited **Research Analyst(s)** Research Identity Number: BRP009 © Copyright 2018 IGI Finex Securities Limited







Contact Details

Research Team

Saad Khan Abdullah Farhan Syed Daniyal Adil Suleman Ashraf Muhammad Saad Umesh Solanki

Equity Sales

Faisal Jawed Khan Zaeem Haider Khan Muhammad Naveed Ejaz Rana Asif Saleem Mehtab Ali Zeeshan Kayani Ihsan Mohammad Head of Research Senior Analyst Research Analyst Research Analyst Research Analyst Database Manager

Head of Equities Regional Head (North) Regional Manager (Islamabad & Upper North) Regional Manager (Faisalabad) Branch Manager (RY Khan) Branch Manager (Multan) Branch Manager (Abbottabad) Branch Manager (Peshawar) Tel: (+92-21) 111-234-234 Ext: 810 Tel: (+92-21) 111-234-234 Ext: 912 Tel: (+92-21) 111-234-234 Ext: 973 Tel: (+92-21) 111-234-234 Ext: 957 Tel: (+92-21) 111-234-234 Ext: 816 Tel: (+92-21) 111-234-234 Ext: 974

Tel: (+92-21) 35301779 Tel: (+92-42) 35777863-70 Tel: (+92-51) 2604861-62 Tel: (+92-41) 2540843-45 Tel: (+92-68) 5871652-56 Tel: (+92-61) 4512003 Tel: (+92-92) 408243-44 Tel: (92-91) 5253035 saad.khan@igi.com.pk abdullah.farhan@igi.com.pk daniyal.adil@igi.com.pk suleman.ashraf@igi.com.pk muhammad.saad@igi.com.pk umesh.solanki@igi.com.pk

faisal.jawed@igi.com.pk zaeem.haider@igi.com.pk muhammad.naveed@igi.com.pk ejaz.rana@igi.com.pk asif.saleem@igi.com.pk mahtab.ali@igi.com.pk zeeshan.kayani@igi.com.pk ihsan.mohammad@igi.com.pk

IGI Finex Securities Limited

Trading Rights Entitlement Certificate (TREC) Holder of Pakistan Stock Exchange Limited | Corporate member of Pakistan Mercantile Exchange Limited

Head Office

Suite No 701-713, 7th Floor, The Forum, G-20, Khayaban-e-Jami Block-09, Clifton, Karachi-75600 UAN: (+92-21) 111-444-001 | (+92-21) 111-234-234 Fax: (+92-21) 35309169, 35301780 Website: www.igisecurities.com.pk

Stock Exchange Office

Room # 719, 7th Floor, PSX Building, Stock Exchange Road, Karachi. Tel: (+92-21) 32429613-4, 32462651-2 Fax: (+92-21) 32429607 Lahore Office 5-F.C.C. Ground Floor, Syed Maratib Ali Road, Gulberg II Tel: (+92-42) 35777863-70, 35876075-76 Fax: (+92-42) 35763542

Faisalabad Office Room #: 515-516, 5th Floor, State Life Building, 2- Liaqat Road Tel: (+92-41) 2540843-45 Fax: (+92-41) 2540815

Multan Office Mezzanine Floor, Abdali Tower, Abdali Road Tel: (92-992) 408243 - 44

Peshawar Office 2nd Floor, The Mall Tower, 35 The Mall Peshawar Cantt. Tel: (92-91) 5253035, 5278448 Islamabad Office

Mezzanine Floor, Office 5, 6 & 7, Kashmir Plaza, Block- B, Jinnah Avenue, Blue Area Tel: (+92-51) 2604861-2, 2604864, 2273439 Fax: (+92-51) 2273861

Rahim Yar Khan Office

Plot # 12, Basement of Khalid Market, Model Town, Town Hall Road Tel: (+92-68) 5871653-6, 5871652 Fax: (+92-68) 5871651

Abbottabad Office

Ground Floor, Al Fatah Shopping Center, Opp. Radio Station, Mansehra Road Tel: (+92-99) 2408243 - 44

Sialkot Office Suite No. 10 & 11, 1st Floor, Soni Square, Mubarik Pura

Tel: (+92-52) 3258437, 3258762

IGI Finex Securities Limited Research Identity Number: BRP009 © Copyright 2018 IGI Finex Securities Limited





