Day Break

Wednesday, 20 December 2017

COMPANY UPDATE

ENGRO FERTILIZER LIMITED

ENGRO FERTI FERTILIZER	LIZER LIN	AITED			
Recommenda			BUY		
Target Price:				84.3	
Last Closing:	19-Dec-17			63.7	
Upside:				32.3	
Valuation Method	Disco	unted Cash	Flow (DCF)		
Time Horizon:				Dec-18	
Market Data					
Bloomberg Tkr.				EFERT PA	
Shares (mn)			1,335.3		
Free Float Shares			598.9		
Free Float Shares			44.9%		
Market Cap (PKRb)	85.1	774.5		
Exchange	·		ļ	KSE 100	
Price Info.		90D	180D	365D	
Abs. Return		2.7	13.6	(2.8)	
Lo		59.1	51.9	51.9	
Hi		67.3	67.3	73.3	
Key Company Financials Period End: Dec					
PKRbn	CY16A	CY17E	CY18F	CY19F	
Total Revenue	69.5	72.9	76.0	79.3	
Net Income	9.0	9.7	9.5	8.1	
EPS (PKR)	6.8	7.3	7.1	6.1	
DPS (PKR)	7.0	5.0	5.0	4.0	
Total Assets	102.4	98.7	95.1	93.2	
Total Equity	41.3	44.8	47.6	50.4	
Key Financial R	atios				
ROE (%)	21.9	21.8	20.0	16.1	
P/E (x)	9.4	8.7	8.9	10.5	
P/B (x)	2.1	1.9	1.8	1.7	
DY (%)	11.0	7.8	7.8	6.3	
Relative Price Performance & Shareholding					



About the Company

The Company is a public limited company incorporated on June 29, 2009 in Pakistan as a wholly owned subsidiary of Engro Corporation Limited. The principal activity of the Company is manufacturing, purchasing and marketing of fertilizers

Source: Bloomberg, PSX & IGI Research

Suleman Ashraf Research Analyst Suleman.ashraf@igi.com.pk Tel: (+92-21) 111-234-234 Ext.: 957

Part of IGI Financial Services

JamaPunii WE CLAR AN CKS http://www.jammapunji.pk



BRP - 009

Fertilizer

EFERT: Strong fundamentals and attractive valuation to keep "BUY" call intact

- We have estimated earnings of PKR7.3/share for CY17E on the scrip. As of now, company has attained 9MCY17 earnings of PKR5.01/share (+29%YoY) led by surge (+27%/+30%YoY) in urea and DAP offtake to 1,296/306ktons.
- Our calculations take into account multiple factors a) improved sales to keep urea and DAP market share intact, b) ample production capacity (2.3Mn tons) to consistently meet urea demand, c) concessionary feed gas rate keeping margins smooth and d) attractive yield of 7.6% with a payout ratio of 70%.
- We have a "BUY" call on EFERT, based on our Dec-18 target price of PKR 84/share, offering +32% upside from its last closing. The company is currently trading at CY18E P/E of 8.9x and offers a dividend yield of 7.8%.

We have estimated earnings of PKR7.3/share for CY17E on the scrip and subsequently our target price to PKR 84.3/share offering +32% upside. Our calculations take into account multiple factors a) improved sales to keep urea and DAP market share intact, b) ample production capacity (2.3Mn tons) to consistently meet urea demand, c) concessionary feed gas rate keeping margins smooth and d) attractive yield of 7.6% with a payout ratio of 70%.

Earnings estimated to climb by+8%YoY to PKR 7.3/share; offtake expected at 2.6k tons

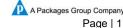
As of now, company has attained 9MCY17 earnings of PKR5.01/share (+29%YoY) led by surge (+27%/+30%YoY) in urea and DAP offtake to 1,296/306ktons. For urea, exports in particular (256ktons) have also boosted company's earnings during the period. Henceforth, we expect earnings to climb by +8% YoY to PKR7.3/share based on the estimated offtakes of urea and Dap, tuning at 1.8k tons (+8%YoY) and 475k tons (10%YoY), respectively. In addition, our calculations incorporate Np/NPK offtake at 55/60ktons for CY17.

Market share to remain steadfast in urea and DAP

Over the years the company has attained favorable market share in primary products (Urea and DAP). As of now, the company is the second most in capturing 31% share in urea market, while for DAP the share stands moderately at 25%. Going forward, taking conservative approach we expect company to maintain its share in urea and DAP market at current levels. Although, LNG based fertilizer manufactures remain an imminent threat in case of urea, however we expect minimal impact as of now owing to closure of plants.

Operating capacity to run at maximum levels: enVen plant supporting the offtake

The company has sufficient capacity of 2.3Mn tons to produce urea, having two operating plants each having a capacity of 975k tons and 1.2Mn tons (enVen). The enVen plant incorporated under the Fertilizer policy 2001 is utilized at



Wednesday, 20 December 2017



maximum levels (consistent gas supply at concessionary rate). Henceforth, we expect company to continue utilizing its enVen plant at maximum level of 97%, whereas the old plant to remain operational at 55%.

Pricing dynamics and concessionary feed rate to keep margins intact

The company enjoys competitive advantage in bearing low feed cost owing to low tariff rate (\$0.70/mmbtu) as per the fertilizer policy. As a result, the company is able to garner some support in margins which over the past two years have compressed (600 bps on average) amid decline in local urea and DAP prices. On international front, DAP prices have increased (USD 365/bag) owing to limited supply from China and increase in raw material costs. As a result, we see DAP margins squeezing on average at PKR 56/bag during the period. Although globally, new supply additions will keep DAP prices bearish but the overall effect will be countered by PKR depreciation. Nevertheless, we have increased DAP prices by 3.4% to counter the effect. Similarly, we have also increased urea prices by 3.4% stemming from increase in gas prices. Overall effect, will result in margins to hover around at 29%.

High payout ratio offering attractive yield of 7.6% on average

Taking in to account 3 year average we estimate company to plow out 70% of its income at a dividend yield of 7.6%. We expect company to utilize the retained earnings in meeting debt repayments, which are expected to retire by CY21.

Recommendations

We have a "BUY" call on EFERT, based on our Dec-18 target price of PKR 85/share, offering +32% upside from its last closing. The company is currently trading at CY18E P/E of 8.9x and offers a dividend yield of 7.8%.

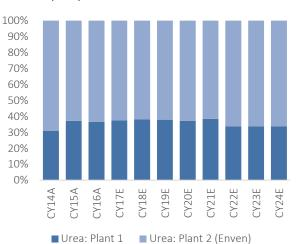


Exhibit: Capacity Utilization

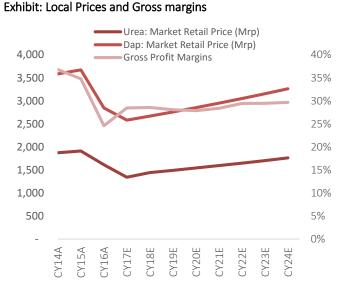


Exhibit: Market share in DAP --CY17E

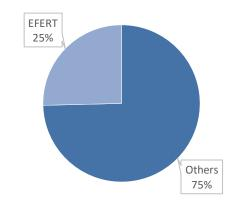
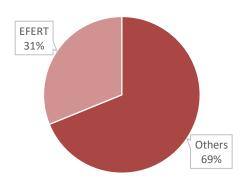


Exhibit: Market share in urea-CY17E







Important Disclaimer and Disclosures

Research Analyst(s) Certification: The Research Analyst(s) hereby certify that the views about the company/companies and the security/securities discussed in this report accurately reflect his or her or their personal views and that he/she has not received and will not receive direct or indirect compensation in exchange for expressing specific recommendations or views in this report. The analyst(s) is principally responsible for the preparation of this research report and that he/she or his/her close family/relative does not own 1% or more of a class of common equity securities of the following company/companies covered in this report.

Disclaimer: The information and opinions contained herein are prepared by IGI Finex Securities Limited and is for information purposes only. Whilst every effort has been made to ensure that all the information (including any recommendations or opinions expressed) contained in this document (the information) is not misleading or unreliable, IGI Finex Securities Limited makes no representation as to the accuracy or completeness of the information. Neither, IGI Finex Securities Limited nor any director, officer or employee of IGI Finex Securities Limited shall in any manner be liable or responsible for any loss that may be occasioned as consequence of a party relying on the information. This document takes no account of the investment objectives, financial situation and particular needs of investors, who shall seek further professional advice before making any investment decision. This document and the information may not be reproduced, distributed or published by any recipient for any purpose. This report is not directed or intended for distribution to, or use by any person or entity not a client of IGI Finex Securities Limited, else directed for distribution.

Rating system: IGI Finex Securities employs three tier ratings system, depending upon expected total return (return is defined as capital gain exclusive of tax) of the security in stated time period, as follows:

Recommendation	Rating System
Buy	If target price on aforementioned security(ies) is more than 10%, from its last closing price(s)
Hold	If target price on aforementioned security(ies) is in between -10% and 10%, from its last closing price(s)
Sell	If target price on aforementioned security(ies) is less than -10%, from its last closing price(s)

Time Horizon: Dec - 2018

Valuation Methodology: The analyst(s) has used following valuation methodology to arrive at the target price of the said security (ies):

DCF (Discounted Cash Flow)

Risk: Investment in securities are subject to economic risk, market risk, interest rate risks, currency risks, credit risks, political and geopolitical risks. The performance of company(ies) covered herein mightunfavorably be affected by multiple factors including, business, economic, and political conditions. Hence, there is no assurance or guarantee that estimates, recommendation, opinion, etc. given about the security(ies)/company(ies) in the report will be achieved.

Basic Definitions and Terminologies used: Target Price: A price target is the projected price level of a financial security stated by an investment analyst or advisor. It represents a security's price that, if achieved, results in a trader recognizing the best possible outcome for his investment. **Market Cap::** Market capitalization is calculated by multiplying a company's shares outstanding by current trading price. **ROE:** Return on equity is the amount of net income returned as a percentage of shareholders' equity. **P/E:** Price to Earnings ratio of a company's share price to its per-share earnings. **P/B:** Price to Book ratio used to compare a stock's market value to its book value. **DY:** The dividend yield is dividend per share, divided by the price per share.

IGI Finex Securities Limited **Research Analyst(s)** Research Identity Number: BRP009 © Copyright 2017 IGI Finex Securities Limited







Contact Details

Research Team

Saad Khan Abdullah Farhan Syed Daniyal Adil Suleman Ashraf Muhammad Saad Tanweer Kabeer Umesh Solanki

Head of Research Senior Analyst **Research Analyst Research Analyst Research Analyst** Research/Fund Select Database Manager

Tel: (+92-21) 111-234-234 Ext: 810 Tel: (+92-21) 111-234-234 Ext: 912 Tel: (+92-21) 111-234-234 Ext: 973 Tel: (+92-21) 111-234-234 Ext: 957 Tel: (+92-21) 111-234-234 Ext: 816 Tel: (+92-21) 111-234-234 Ext: 966 Tel: (+92-21) 111-234-234 Ext: 974 saad.khan@igi.com.pk abdullah.farhan@igi.com.pk daniyal.adil@igi.com.pk suleman.ashraf@igi.com.pk muhammad.saad@igi.com.pk tanweer.kabeer@igi.com.pk umesh.solanki@igi.com.pk

Equity Sales

Faisal Jawed Khan Zaeem Haider Khan Muhammad Naveed Ejaz Rana Asif Saleem Mehtab Ali Zeeshan Kayani Ihsan Mohammad

Head of Equities Regional Head (North) Regional Manager (Islamabad & Upper North) Regional Manager (Faisalabad) Branch Manager (RY Khan) Branch Manager (Multan) Branch Manager (Abbottabad) Branch Manager (Peshawar)

Tel: (+92-21) 35301779 Tel: (+92-42) 35777863-70 Tel: (+92-51) 2604861-62 Tel: (+92-41) 2540843-45 Tel: (+92-68) 5871652-56 Tel: (+92-61) 4512003 Tel: (+92-992) 408243-44 Tel: (92-91) 5253035

faisal.jawed@igi.com.pk zaeem.haider@igi.com.pk muhammad.naveed@igi.com.pk ejaz.rana@igi.com.pk asif.saleem@igi.com.pk mahtab.ali@igi.com.pk zeeshan.kayani@igi.com.pk ihsan.mohammad@igi.com.pk

IGI Finex Securities Limited

Trading Rights Entitlement Certificate (TREC) Holder of Pakistan Stock Exchange Limited | Corporate member of Pakistan Mercantile Exchange Limited

Head Office

Suite No 701-713, 7th Floor, The Forum, G-20, Khayaban-e-Jami Block-09, Clifton, Karachi-75600 UAN: (+92-21) 111-444-001 | (+92-21) 111-234-234 Fax: (+92-21) 35309169, 35301780 Website: www.igisecurities.com.pk Stock Exchange Office Room # 719, 7th Floor, PSX Building, Stock Exchange Road, Karachi. Tel: (+92-21) 32429613-4, 32462651-2, Fax: (+92-21) 32429607

Lahore Office

5-F.C.C. Ground Floor, Syed Maratib Ali Road,	Mezzanine Floor, Office 5, 6 & 7, Kashmir Plaza,		
Gulberg II, Lahore	Block- B, Jinnah Avenue, Blue Area, Islamabad		
Tel: (+92-42) 35777863-70, 35876075-76	Tel: (+92-51) 2604861-2, 2604864, 2273439		
Fax: (+92-42) 35763542	Fax: (+92-51) 2273861		
Faisalabad Office	Rahim Yar Khan Office		
Room #: 515-516, 5th Floor, State Life	Plot # 12, Basement of Khalid Market,		
Building, 2- Liaqat Road, Faisalabad	Model Town, Town Hall Road, Rahim Yar Khan		
Tel: (+92-41) 2540843-45	Tel: (+92-68) 5871653-6, 5871652		
Fax: (+92-41) 2540815	Fax: (+92-68) 5871651		
Multan Office	Abbottabad Office		
Mezzanine Floor, Abdali Tower,	Ground Floor, Al Fatah Shoppinig Center , Opp. Rad		
Abdali Road, Multan	Station, Mansehra Road, Abbottabad		
/ Suddin noud) martan	Station, Manseina Road, Abbottabau		
Tel: (92-992) 408243 - 44	Tel: (+92-99) 2408243 - 44		
*			
Tel: (92-992) 408243 - 44	Tel: (+92-99) 2408243 - 44		
Tel: (92-992) 408243 - 44 Peshawar Office	Tel: (+92-99) 2408243 - 44 Sialkot Office		
Tel: (92-992) 408243 - 44 Peshawar Office 2nd Floor, The Mall Tower,	Tel: (+92-99) 2408243 - 44 Sialkot Office Suite No. 10 & 11, 1st Floor, Soni Square,		

Islamabad Office

Part of IGI Financial Services



A Packages Group Company